

TABLE 9			
POSITION	"T"		
-005	3.00 [0.118]		
-010	5.50 [0.216]		
-020	10.50 [0.413]		
-030	15.50 [0.610]		
-040	20.50 [0.807]		
-050	25.50 [1.004]		
-060	30.50 [1.201]		
-070	35.50 [1.398]		
-075	38.00 [1.496]		

IN PROCESS 1 CUT T-1M59-XX.X-X TERMINAL COMBS (ALL TAILS SAME DIRECTION)

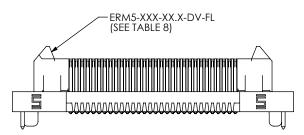
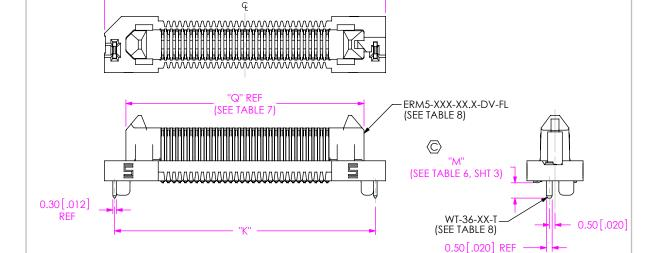


FIG 4 (ERM5-030-02.0-X-DV-WT SHOWN) (SAME AS FIG 3) (NOT AVAILABLE WITH -FL)



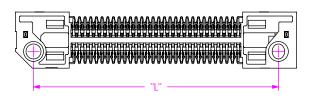


FIG 3 (ERM5-030-02,0-X-DV-FL SHOWN) (SAME AS FIG 1 EXCEPT AS SHOWN) (NOT AVAILABLE WITH -WT, ONLY AVAILABLE UP TO 30 POSITIONS)

TABLE 7					
POSITION	"ا"	"K"	"L"	"Q"	
-005	12.30 [0.484]	10.50 [0.413]	9.10 [0.358]	8.50 [0.335]	
-010	14.80 [0.583]	13.00 [0.512]	11.60 [0.457]	11.50 [0.453]	
-020	19.80 [0.780]	18.00 [0.709]	16.60 [0.654]	16.00 [0.630]	
-030	24.80 [0.976]	23.00 [0.906]	21.60 [0.850]	21.00 [0.827]	
-040	29.80 [1.173]	28.00 [1.102]	26.60 [1.047]	26.00 [1.024]	
-050	34.80 [1.370]	33.00 [1.299]	31.60 [1.244]	31.00 [1.220]	
-060	39.80 [1.567]	38.00 [1.496]	36.60 [1.441]	36.00 [1.417]	
-070	44.80 [1.764]	43.00 [1.693]	41.60 [1.638]	41.00 [1.614]	
-075	47.30 [1.862]	45.50 [1.791]	44.10 [1.736]	43.50 [1.713]	

TABLE 8				
LEAD STYLE	ERM5-XXX-XX X-DV-XX	WT-36-XX-T		
-02.0	ERM5-XXX-02.0-DV-FL	WT-36-05-T		
-05.0	ERM5-XXX-05.0-DV-FL	WT-36-01-T		
-04.0	ERM5-XXX-04.0-DV-FL	WT-36-06-T		

THIS DOCUMENT CONTAINS CONFIDENTIAL AND PROPRIETARY INFORMATION AND ALL DESIGN, MANUFACTURING, REPRODUCTION, USE, PATENT RIGHTS
AND SALES RIGHTS ARE EXPRESSLY RESERVED BY SAMTEC, INC. THIS DOCUMENT SHALL NOT BE DISCLOSED, IN WHOLE OR PART, TO ANY UNAUTHORIZED PERSON OR ENTITY NOR REPRODUCED, TRANSFERRED OR INCORPORATED IN ANY OTHER PROJECT IN ANY MANNER WITHOUT THE EXPRESS WRITTEN CONSENT OF SAMTEC, INC.

DO NOT SCALE DRAWING

SHEET SCALE: 3:1



520 PARK EAST BLVD, NEW ALBANY, IN 47150 PHONE: 812-944-6733 FAX: 812-948-5047 e-Mail info@SAMTEC.com code 55322

BY: DAVID W

.5MM EDGE RATE TERMINAL ASSEMBLY

ERM5-XXX-XX.X-X-DV-XX-TR 4/30/2008

SHEET 2 OF 4

c:\enterprisevault\DWG\MISC\MKTG\ERM5-XXX-XX.X-X-DV-XX-TR-MKT.SLDDRW

REVISION AB

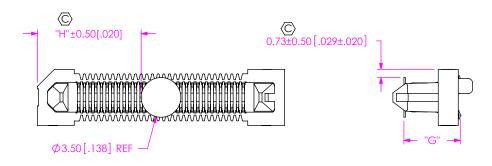
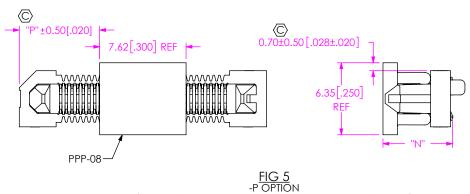


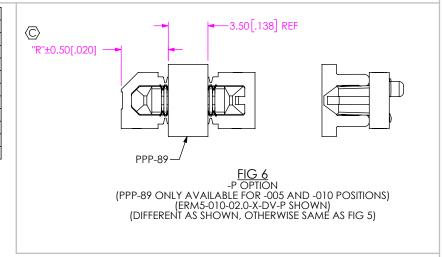
FIG 2 -K OPTION (USE K-DOT-.138-.250-.005) (ERM5-030-02.0-X-DV-K SHOWN)



-POPTION (PPP-08 ONLY AVAILABLE FOR -020 THRU -075 POSITIONS) (ERM5-030-02.0-X-DV-P SHOWN)

TABLE 5								
POSITION	"H"		"P"			"R"		
POSITION	-K	-WT-K	-FL-K	-P	-WT-P	-FL-P	-P	-WT-P
-005	2.90 [0.114]	4.40 [0.173]	4.40 [0.173]	-	-	-	2.90 [0.065]	4.40 [0.124]
-010	4.15 [0.163]	5.65 [0.222]	5.65 [0.222]		-	ı	4.15 [0.163]	5.65 [0.222]
-020	6.65 [0.262]	8.15 [0.321]	8.15 [0.321]	4.59 [0.181]	6.09 [0.240]	6.09 [0.240]	-	-
-030	9.15 [0.360]	10.65 [0.419]	10.65 [0.419]	7.09 [0.279]	8.59 [0.338]	8.59 [0.338]	-	-
-040	11.65 [0.459]	13.15 [0.518]	-	9.59 [0.378]	11.09 [0.437]	ı	i	-
-050	14.15 [0.557]	15.65 [0.616]	-	12.09 [0.476]	13.59 [0.535]	·	-	-
-060	16.65 [0.656]	18.15 [0.715]	-	14.59 [0.574]	16.09 [0.633]	-	-	-
-070	19.15 [0.754]	20.65 [0.813]	-	17.09 [0.673]	18.59 [0.732]	i	i	-
-075	20.40 [0.803]	21.90 [0.862]	-	18.34 [0.722]	19.84 [0.781]	ı	-	-

			TABLE 6			
LEAD STYLE	"E"	"F"	"G"	"M"	"N"	"S"
-02.0	1.94 [0.076]	4.84 [0.191]	4.97 [0.196]	1.35 [0.053]	6.11 [0.241]	5.94 [0.234]
-05.0	4.94 [0.194]	7.84 [0.309]	7.97 [0.314]	1.40 [0.055]	9.11 [0.359]	8.94 [0.352]
-04.0	3.94 [0.155]	6.84 [0.269]	6.97 [0.274]	1.12 [0.044]	8.11 [0.319]	7.94 [0.313]



* PROPRIETARY NOTE

THIS DOCUMENT CONTAINS CONFIDENTIAL AND PROPRIETARY INFORMATION AND ALL DESIGN, MANUFACTURES, REPRODUCTION, USE, PATENT RIGHTS AND SAES RIGHTS ARE DAWRESSY RESERVED BY SAMTEC, INC. THIS DOCUMENT SHALL NOT BE ESCLOSED, IN WHOLE OF PART, TO ANY UNAUTHORIZED PERSON OR BRITTY NOR PREPRODUCED, TRANSFERRED OR INCORPORATE IN ANY OTHER PROJECT IN ANY MANUFER WITHOUT THE EXPRESS WRITTEN CONSENSOR OF SAMTEC, MAY MANUFER WITHOUT THE EXPRESS WRITTEN CONSENSOR OF SAMTEC, INC.

DO NOT SCALE DRAWING

SHEET SCALE: 3:1



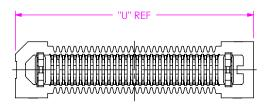
520 PARK EAST BLVD, NEW ALBANY, IN 47150 PHONE: 812-944-6733 FAX: 812-948-5047 e-Mail info@SAMTEC.com code 55322

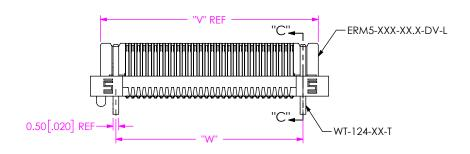
DESCRIPT

.5MM EDGE RATE TERMINAL ASSEMBLY

ERM5-XXX-XX.X-X-DV-XX-TR
BY: DAVID W 4/30/2008 SHEET 3 OF 4

c:\enterprisevault\DWG\MISC\MKTG\ERM5-XXX-XX.X-X-DV-XX-TR-MKT.SLDDRW





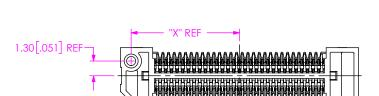
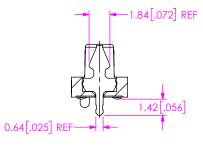


FIG 7 (ERM5-030-02.0-X-DV-L SHOWN) (SAME AS FIG 1 EXCEPT AS SHOWN) NOT RELEASED

TABLE 11				
POSITION	"U"	"V"	"W"	"X"
-020	16.00 [0.630]	14.20 [0.559]	11.500 [0.4528]	7.05 [0.630]
-030	21.00 [0.827]	19.20 [0.756]	16.500 [0.6496]	9.55 [0.827]
-040	26.00 [1.024]	24.20 [0.953]	21.500 [0.8465]	12.05 [1.024]



SECTION "C"-"C"

TABLE 10				
LEAD STYLE	ERM5-XXX-XX.X-DV-XX	WT-124-XX-T		
-02.0	ERM5-XXX-02.0-DV-L	WT-124-01-T		
-05.0	ERM5-XXX-05.0-DV-L	WT-124-02-T		

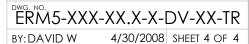
DO NOT SCALE DRAWING

SHEET SCALE: 3:1

520 PARK EAST BLVD, NEW ALBANY, IN 47150 PHONE: 812-944-6733 FAX: 812-948-5047 e-Mail info@SAMTEC.com code 55322

RIPTION:

.5MM EDGE RATE TERMINAL ASSEMBLY



c:\enterprisevault\DWG\MISC\MKTG\ERM5-XXX-XX.X-X-DV-XX-TR-MKT.SLDDRW